Advanced Python Programming

David M. Beazley

Department of Computer Science University of Chicago beazley@cs.uchicago.edu

O'Reilly Open Source Conference

July 17, 2000

O'Reilly OSCON 2000, Advanced Python Programming, Slide 1 July 17, 2000, beazley@cs.uchicago.edu

Overview

Advanced Programming Topics in Python

- A brief introduction to Python
- Working with the filesystem.
- Operating system interfaces
- Programming with Threads
- Network programming
- Database interfaces
- Restricted execution
- Extensions in C.

This is primarily a tour of the Python library

- Everything covered is part of the standard Python distribution.
- Goal is to highlight many of Python's capabilities.

O'Reilly OSCON 2000, Advanced Python Programming, Slide 2 July 17, 2000, beazley@cs.uchicago.edu

Preliminaries

Audience

- Experienced programmers who are familiar with advanced programming topics in other languages.
- Python programmers who want to know more.
- Programmers who aren't afraid of gory details.

Disclaimer

- This tutorial is aimed at an advanced audience
- I assume prior knowledge of topics in Operating Systems and Networks.
- Prior experience with Python won't hurt as well.

My Background

- I was drawn to Python as a C programmer.
- Primary interest is using Python as an interpreted interface to C programs.
- Wrote the "Python Essential Reference" in 1999 (New Riders Publishing).
- All of the material presented here can be found in that source.

O'Reilly OSCON 2000, Advanced Python Programming, Slide 3 July 17, 2000, beazley@cs.uchicago.edu

A Very Brief Tour of Python

O'Reilly OSCON 2000, Advanced Python Programming, Slide 4 July 17, 2000, beazley@cs.uchicago.edu

Starting and Stopping Python

Unix

```
unix % python
Python 1.5.2 (#1, Sep 19 1999, 16:29:25) [GCC 2.7.2.3] on linux2
Copyright 1991-1995 Stichting Mathematisch Centrum, Amsterdam
>>>
```

On Windows and Macintosh

- Python is launched as an application.
- An interpreter window will appear and you will see the prompt.

Program Termination

- Programs run until EOF is reached.
- Type Control-D or Control-Z at the interactive prompt.
- Or type

raise SystemExit

O'Reilly OSCON 2000, Advanced Python Programming, Slide 5 July 17, 2000, beazley@cs.uchicago.edu

Your First Program

Hello World

>>> print "Hello World"
Hello World
>>>

Putting it in a file

hello.py
print "Hello World"

Running a file

unix % python hello.py

Or you can use the familiar #! trick

#!/usr/local/bin/python
print "Hello World"

O'Reilly OSCON 2000, Advanced Python Programming, Slide 6 July 17, 2000, beazley@cs.uchicago.edu

Variables and Expressions

Expressions

• Standard mathematical operators work like other languages:

```
3 + 5
3 + (5*4)
3 ** 2
'Hello' + 'World'
```

Variable assignment

- a = 4 << 3 b = a * 4.5 c = (a+b)/2.5 a = "Hello World"
- Variables are dynamically typed (No explicit typing, types may change during execution).
- Variables are just names for an object. Not tied to a memory location like in C.

O'Reilly OSCON 2000, Advanced Python Programming, Slide 7 July 17, 2000, beazley@cs.uchicago.edu

Conditionals

if-else

```
# Compute maximum (z) of a and b
if a < b:
    z = b
else:
    z = a</pre>
```

The pass statement

Notes:

- Indentation used to denote bodies.
- pass used to denote an empty body.
- There is no '?:' operator.

O'Reilly OSCON 2000, Advanced Python Programming, Slide 8 July 17, 2000, beazley@cs.uchicago.edu

Conditionals

elif statement

```
if a == '+':
    op = PLUS
elif a == '-':
    op = MINUS
elif a == '*':
    op = MULTIPLY
else:
    op = UNKNOWN
```

• Note: There is no switch statement.

Boolean expressions: and, or, not

```
if b >= a and b <= c:
    print "b is between a and c"
if not (b < a or b > c):
    print "b is still between a and c"
```

O'Reilly OSCON 2000, Advanced Python Programming, Slide 9 July 17, 2000, beazley@cs.uchicago.edu

Basic Types (Numbers and Strings)

Numbers

```
a = 3  # Integer
b = 4.5  # Floating point
c = 51728883333L  # Long integer (arbitrary precision)
d = 4 + 3j  # Complex (imaginary) number
```

Strings

```
a = 'Hello'  # Single quotes
b = "World"  # Double quotes
c = "Bob said 'hey there.'" # A mix of both
d = '''A triple quoted string
can span multiple lines
like this'''
e = """Also works for double quotes"""
```

O'Reilly OSCON 2000, Advanced Python Programming, Slide 10 July 17, 2000, beazley@cs.uchicago.edu

Basic Types (Lists)

Lists of Arbitrary Objects

- a = [2, 3, 4] b = [2, 7, 3.5, "Hello"] c = [] d = [2, [a,b]] e = a + b
- # A list of integers
 # A mixed list
 # An empty list
 # A list containing a list
 # Join two lists

List Manipulation

x = a[1] y = b[1:3] z = d[1][0][2] b[0] = 42 # Get 2nd element (0 is first)
Return a sublist
Nested lists
Change an element

O'Reilly OSCON 2000, Advanced Python Programming, Slide 11 July 17, 2000, beazley@cs.uchicago.edu

Basic Types (Tuples)

Tuples

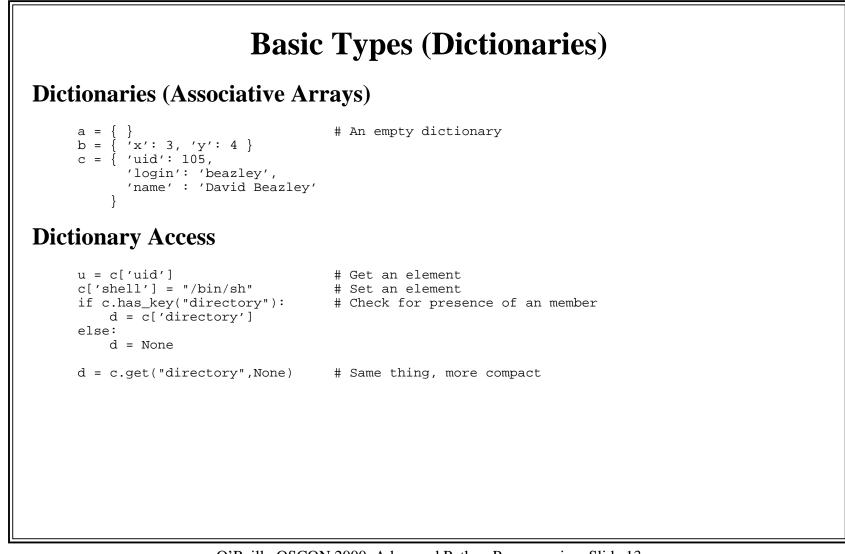
Tuple Manipulation

x = f[1]	# Element access. $x = 3$
y = f[1:3]	# Slices. y = (3,4)
z = h[1][1]	# Nesting. $z = 4$

Comments

- Tuples are like lists, but size is fixed at time of creation.
- Can't replace members (said to be "immutable")

O'Reilly OSCON 2000, Advanced Python Programming, Slide 12 July 17, 2000, beazley@cs.uchicago.edu



O'Reilly OSCON 2000, Advanced Python Programming, Slide 13 July 17, 2000, beazley@cs.uchicago.edu

Loops The while statement while a < b: # Do something a = a + 1The for statement (loops over members of a sequence) for i in [3, 4, 10, 25]: print i # Print characters one at a time for c in "Hello World": print c # Loop over a range of numbers for i in range(0,100): print i

O'Reilly OSCON 2000, Advanced Python Programming, Slide 14 July 17, 2000, beazley@cs.uchicago.edu

Functions

The def statement

```
# Return the remainder of a/b
def remainder(a,b):
    q = a/b
    r = a - q*b
    return r
# Now use it
a = remainder(42,5) # a = 2
```

Returning multiple values

O'Reilly OSCON 2000, Advanced Python Programming, Slide 15 July 17, 2000, beazley@cs.uchicago.edu

Classes

The class statement

```
class Account:
    def __init__(self, initial):
        self.balance = initial
    def deposit(self, amt):
        self.balance = self.balance + amt
    def withdraw(self,amt):
        self.balance = self.balance - amt
    def getbalance(self):
        return self.balance
```

Using a class

```
a = Account(1000.00)
a.deposit(550.23)
a.deposit(100)
a.withdraw(50)
print a.getbalance()
```

O'Reilly OSCON 2000, Advanced Python Programming, Slide 16 July 17, 2000, beazley@cs.uchicago.edu

Exceptions

The try statement

```
try:
    f = open("foo")
except IOError:
    print "Couldn't open 'foo'. Sorry."
```

The raise statement

```
def factorial(n):
    if n < 0:
        raise ValueError,"Expected non-negative number"
    if (n <= 1): return 1
    else: return n*factorial(n-1)</pre>
```

Uncaught exception

```
>>> factorial(-1)
Traceback (innermost last):
    File "<stdin>", line 1, in ?
    File "<stdin>", line 3, in factorial
ValueError: Expected non-negative number
>>>
```

O'Reilly OSCON 2000, Advanced Python Programming, Slide 17 July 17, 2000, beazley@cs.uchicago.edu

Files		
The open() function		
<pre>f = open("foo","w") g = open("bar","r")</pre>	# Open a file for writing # Open a file for reading	
Reading and writing data		
<pre>f.write("Hello World") data = g.read() line = g.readline() lines = g.readlines()</pre>	# Read all data # Read a single line # Read data as a list of lines	
Formatted I/O		
• Use the % operator for strings (works like C printf)		
<pre>for i in range(0,10): f.write("2 times %d = %d\n" % (i, 2*i))</pre>		

O'Reilly OSCON 2000, Advanced Python Programming, Slide 18 July 17, 2000, beazley@cs.uchicago.edu

Modules

Large programs can be broken into modules

```
# numbers.py
def divide(a,b):
    q = a/b
    r = a - q*b
    return q,r

def gcd(x,y):
    g = y
    while x > 0:
        g = x
        x = y % x
        y = g
    return g
```

The import statement

import numbers x,y = numbers.divide(42,5) n = numbers.gcd(7291823, 5683)

• import creates a namespace and executes a file.

O'Reilly OSCON 2000, Advanced Python Programming, Slide 19 July 17, 2000, beazley@cs.uchicago.edu

Python Library

Python is packaged with a large library of standard modules

- String processing
- Operating system interfaces
- Networking
- Threads
- GUI
- Database
- Language services
- Security.

And there are many third party modules

- XML
- Numeric Processing
- Plotting/Graphics
- etc.

All of these are accessed using 'import'

```
import string
...
a = string.split(x)
```

O'Reilly OSCON 2000, Advanced Python Programming, Slide 20 July 17, 2000, beazley@cs.uchicago.edu

Quick Summary

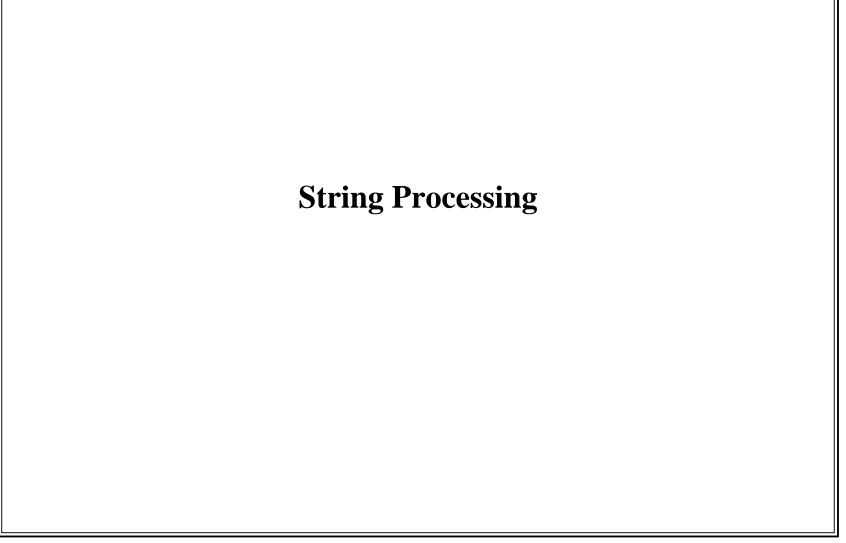
This is not an introductory tutorial

- Consult online docs or Learning Python for a gentle introduction.
- Experiment with the interpreter.
- Generally speaking, most programmers don't have trouble picking up Python.

Rest of this tutorial

• A fearless tour of various library modules.

O'Reilly OSCON 2000, Advanced Python Programming, Slide 21 July 17, 2000, beazley@cs.uchicago.edu



O'Reilly OSCON 2000, Advanced Python Programming, Slide 22 July 17, 2000, beazley@cs.uchicago.edu

The string module Various string processing functions # Convert to float string.atof(s) string.atoi(s) # Convert to integer string.atol(s) # Convert to long string.count(s,pattern) # Count occurrences of pattern in s string.find(s,pattern) # Find pattern in s string.split(s, sep) # String a string string.join(strlist, sep) # Join a list of string string.replace(s,old,new) # Replace occurrences of old with new **Examples** s = "Hello World" a = string.split(s) # a = ['Hello','World'] b = string.replace(s, "Hello", "Goodbye") c = string.join(["foo","bar"],":") # c = "foo:bar"

O'Reilly OSCON 2000, Advanced Python Programming, Slide 23 July 17, 2000, beazley@cs.uchicago.edu

Regular Expressions

Background

- Regular expressions are patterns that specify a matching rule.
- Generally contain a mix of text and special characters

foo.*	#	Matche	s	any strin	ng s	start	ing	y with	n foo
\d*	#	Match	ar	ny number	deo	cimal	d:	lgits	
[a-zA-Z]+	#	Match	а	sequence	of	one	or	more	letters

The re module

- Provides regular expression pattern matching and replacement.
- Details follow.

O'Reilly OSCON 2000, Advanced Python Programming, Slide 24 July 17, 2000, beazley@cs.uchicago.edu

Regular Expressions

Regular expression pattern rules

text	Match literal text
•	Match any character except newline
^	Match the start of a string
\$	Match the end of a string
*	Match 0 or more repetitions
+	Match 1 or more repetitions
?	Match 0 or 1 repetitions
*`5	Match 0 or more, few as possible
+?	Match 1 or more, few as possible
{m,n}	Match m to n repetitions
$\{m,n\}?$	Match m to n repetitions, few as possible
[]	Match a set of characters
[^]	Match characters not in set
A B	Match A or B
()	Match regex in parenthesis as a group

O'Reilly OSCON 2000, Advanced Python Programming, Slide 25 July 17, 2000, beazley@cs.uchicago.edu

Regular Expressions

Special characters

\number	Matches text matched by previous group
\A	Matches start of string
∖b	Matches empty string at beginning or end of word
∖B	Matches empty string not at begin or end of word
\d	Matches any decimal digit
\D	Matches any non-digit
∖s	Matches any whitespace
\S	Matches any non-whitespace
\w	Matches any alphanumeric character
M/	Matches characters not in $\setminus w$
$\backslash Z$	Match at end of string.
\setminus	Literal backslash

Raw strings

- Because of backslashes and special characters, raw strings are used.
- Raw strings don't interpret backslash as an escape code

```
expr = r'(d+).(d*)' # Matches numbers like 3.4772
```

O'Reilly OSCON 2000, Advanced Python Programming, Slide 26 July 17, 2000, beazley@cs.uchicago.edu

The re Module

General idea

- Regular expressions are specified using syntax described.
- Compiled into a regular expression "object".
- This is used to perform matching and replacement operations.

Example

```
import re
pat = r'(\d+)\.(\d*)'  # My pattern
r = re.compile(pat)  # Compile it
m = r.match(s)  # See if string s matches
if m:
    # Yep, it matched
    ...
else:
    # Nope.
    ...
```

O'Reilly OSCON 2000, Advanced Python Programming, Slide 27 July 17, 2000, beazley@cs.uchicago.edu

The re Module (cont)

Regular Expression Objects

• Objects created by re.compile() have these methods

```
r.search(s [,pos [,endpos]]) # Search for a match
r.match(s [,pos [,endpos]]) # Check string for match
r.split(s) # Split on a regex match
r.findall(s) # Find all matches
r.sub(repl,s) # Replace all matches with repl
```

- When a match is found a 'MatchObject' object is returned.
- This contains information about where the match occurred.
- Also contains group information.

Notes

- The search method looks for a match anywhere in a string.
- The match method looks for a match starting with the first character.
- The pos and endpos parameters specify starting and ending positions for the search/match.

O'Reilly OSCON 2000, Advanced Python Programming, Slide 28 July 17, 2000, beazley@cs.uchicago.edu

The re Module (cont)

Match Objects

- Contain information about the match itself
- But it is based on a notion of "groups"

Grouping Rules

 $(d+) \ (d*)$

• This regular expression has 3 groups

group 0 : The entire regular expression group 1 : The (d+) part group 2 : The (d+) part

• Group numbers are assigned left to right in the pattern

Obtaining match information

m.group(n) # Return text matched for group n m.start(n) # Return starting index for group n m.end(n) # Return ending index for group n

> O'Reilly OSCON 2000, Advanced Python Programming, Slide 29 July 17, 2000, beazley@cs.uchicago.edu

The re Module (cont)

Matching Example

import re

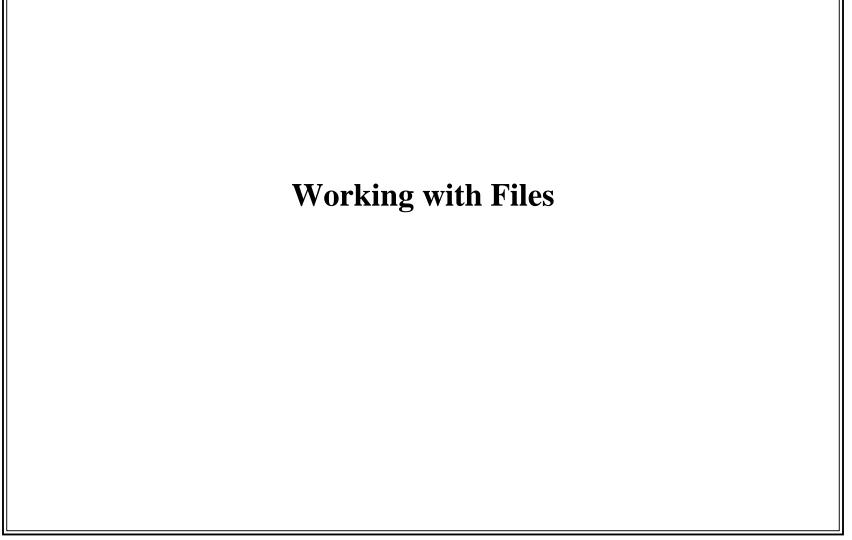
A more complex example

```
# Replace URL such as http://www.python.org with a hyperlink
pat = r'(http://[\w-]+(\.[\w-]+)*((/[\w-~]*)?))'
r = re.compile(pat)
r.sub('<a href="\\1">\\1</a>',s)  # Replace in string
```

Where to go from here?

- Mastering Regular Expressions, by Jeffrey Friedl
- Online docs
- Experiment

O'Reilly OSCON 2000, Advanced Python Programming, Slide 30 July 17, 2000, beazley@cs.uchicago.edu



O'Reilly OSCON 2000, Advanced Python Programming, Slide 31 July 17, 2000, beazley@cs.uchicago.edu

File Objects

open(filename [,mode])

- Opens a file and returns a file object
- By default, opens a file for reading.
- File open modes

"r" Open for reading
"w" Open for writing (truncating to zero length)
"a" Open for append
"r+" Open for read/write (updates)
"w+" Open for read/write (with truncation to zero length)

Notes

- A 'b' may be appended to the mode to indicate binary data.
- This is required for portability to Windows.
- "+" modes allow random-access updates to the file.

O'Reilly OSCON 2000, Advanced Python Programming, Slide 32 July 17, 2000, beazley@cs.uchicago.edu

File Objects

File Methods

• The following methods can be applied to an open file f

```
f.read([n])
                        # Read at most n bytes
f.readline([n])
                        # Read a line of input with max length of n
f.readlines()
                        # Read all input and return a list of lines
f.write(s)
                        # Write string s
f.writelines(ls)
                        # Write a list of strings
                        # Close a file
f.close()
f.tell()
                        # Return current file pointer
f.seek(offset [,where]) # Seek to a new position
                             where = 0: Relative to start
                             where = 1: Relative to current
                        #
                             where = 2: Relative to end
f.isatty()
                        # Return 1 if interactive terminal
f.flush()
                        # Flush output
f.truncate([size])
                        # Truncate file to at most size bytes
f.fileno()
                        # Return integer file descriptor
```

O'Reilly OSCON 2000, Advanced Python Programming, Slide 33 July 17, 2000, beazley@cs.uchicago.edu

File Objects

File Attributes

• The following attributes provide additional file information

f.closed	# Set to 1 if file object has been closed
f.mode	# I/O mode of the file
f.name	<pre># Name of file if created using open().</pre>
	# Otherwise, a string indicating the source
f.softspace	# Boolean indicating if extra space needs to be
	<pre># printed before another value when using print.</pre>

Other notes

- File operations on lines are aware of local conventions (\n\r vs. \n).
- String data read and written to files may contain embedded nulls and other binary content.

O'Reilly OSCON 2000, Advanced Python Programming, Slide 34 July 17, 2000, beazley@cs.uchicago.edu

Standard Input, Output, and Error

Standard Files

- sys.stdin Standard input
- sys.stdout Standard output
- sys.stderr Standard error

These are used by several built-in functions

- print outputs to sys.stdout
- input() and raw_input() read from sys.stdin

```
s = raw_input("type a command : ")
print "You typed ", s
```

• Error messages and the interactive prompts go to sys.stderr

You can replace these with other files if you want

```
import sys
sys.stdout = open("output","w")
```

O'Reilly OSCON 2000, Advanced Python Programming, Slide 35 July 17, 2000, beazley@cs.uchicago.edu

File and Path Manipulation

os.path - Functions for portable path manipulation

```
abspath(path)
                       # Returns the absolute pathname of a path
                       # Returns filename component of path
basename(path)
dirname(path)
                       # Returns directory component of path
                       # Normalize capitalization of a name
normcase(path)
normpath(path)
                       # Normalize a pathname
                       # Split path into (directory, file)
split(path)
splitdrive(path)
                       # Split path into (drive, pathname)
splitext(path)
                       # Split path into (filename, suffix)
expanduser(path)
                       # Expands ~user components
expandvars(path)
                       # Expands environment vars '$name' or '${name}'
join(p1,p2,...)
                       # Join pathname components
```

Examples

O'Reilly OSCON 2000, Advanced Python Programming, Slide 36 July 17, 2000, beazley@cs.uchicago.edu

File Tests

os.path - Functions for portable filename inquires

```
# Test for existence
exists(path)
isabs(path)
                       # Return 1 if path is an absolute pathname
isfile(path)
                       # Return 1 if path is a regular file
                       # Return 1 if path is a directory
isdir(path)
islink(path)
                      # Return 1 if path is a symlink
                       # Return 1 if path is a mountpoint
ismount(path)
                      # Get access time
getatime(path)
getmtime(path)
                      # Get modification time
                      # Get file size in bytes
getsize(path)
samefile(path1,path2) # Return 1 if path1 and path2 are the same file
sameopenfile(f1,f2)
                      # Return 1 if file objects f1 and f2 are same file.
```

Notes:

- samefile() and sameopenfile() useful if file referenced by symbolic links or aliases.
- The stat module provides lower-level functions for file inquiry.

O'Reilly OSCON 2000, Advanced Python Programming, Slide 37 July 17, 2000, beazley@cs.uchicago.edu

Globbing

glob module

• Returns filenames in a directory that match a pattern

import glob a = glob.glob("*.html") b = glob.glob("image[0-5]*.gif")

- Pattern matching is performed using rules of Unix shell.
- Tilde (~) and variable expansion is not performed.

fnmatch module

• Matches filenames according to rules of Unix shell

• Case-sensitivity depends on the operating system.

O'Reilly OSCON 2000, Advanced Python Programming, Slide 38 July 17, 2000, beazley@cs.uchicago.edu

Low-Level File I/O

os.open(file [,flags [,mode]])

- Opens a file and returns an integer file descriptor
- flags is the bitwise-or of the following

O_RDONLY	Open file for reading
O_WRONLY	Open file for writing
O_RDWR	Open file for read/write
O_APPEND	Append to the end of the file
O_CREAT	Create file if it doesn't exit
O_NONBLOCK	Don't block on open, read, or write.
O_TRUNC	Truncate to zero length
O_TEXT	Text mode (Windows)
O_BINARY	Binary mode (Windows)

• mode is file access mode according to standard Unix conventions

Example

```
import os
f = os.open("foo", O_WRONLY | O_CREAT, 0644)
```

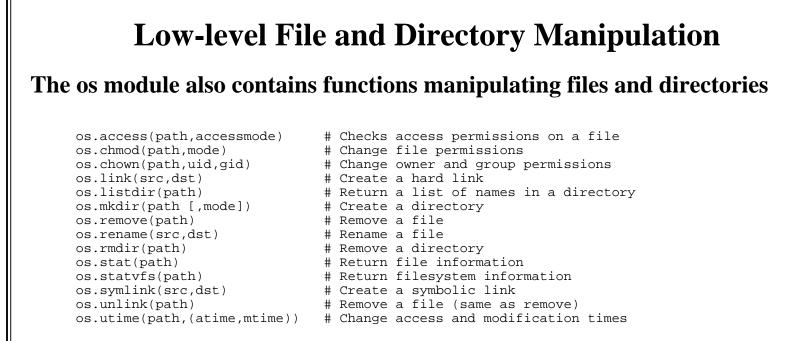
O'Reilly OSCON 2000, Advanced Python Programming, Slide 39 July 17, 2000, beazley@cs.uchicago.edu

Low-Level I/O operations e os module contains a variety of low-level I/O functions		
<pre>os.close(fd) os.dup(fd) os.dup2(oldfd,newfd) os.fdopen(fd [,mode [,bufsize]]) os.fstat(fd) os.fstatvfs(fd) os.ftruncate(fd,size) os.lseek(fd,pos,how)</pre>	<pre># Close a file # Duplicate file descriptor fd # Duplicate oldfd to newfd # Create a file object from an fd # Return file status for fd # Return file system info for fd # Truncate file to given size # Seek to new position # how = 0: beginning of file # how = 1: current position # how = 2: end of file</pre>	
os.read(fd,n) os.write(fd,str)	# Read at most n bytes # Write data in str	

Notes

• The os.fdopen() and f.fileno() methods convert between file objects and file descriptors.

O'Reilly OSCON 2000, Advanced Python Programming, Slide 40 July 17, 2000, beazley@cs.uchicago.edu



Notes

- If you care about portability, better to use the os.path module for some of these operations.
- Note all operations have been listed. Consult a reference.

O'Reilly OSCON 2000, Advanced Python Programming, Slide 41 July 17, 2000, beazley@cs.uchicago.edu

Other File-Related Modules

fcntl

• Provides access to the fcntl() system call and file-locking operations

```
import fcntl, FCNTL
# Lock a file
fcntl.flock(f.fileno(),FCNTL.LOCK_EX)
```

tempfile

• Creates temporary files

gzip

- Creates file objects with compression/decompression
- Compatible with the GNU gzip program.

```
import gzip
f = gzip.open("foo","wb")
f.write(data)
f.close()
```

O'Reilly OSCON 2000, Advanced Python Programming, Slide 42 July 17, 2000, beazley@cs.uchicago.edu

Strings and Files

The StringIO and cStringIO modules

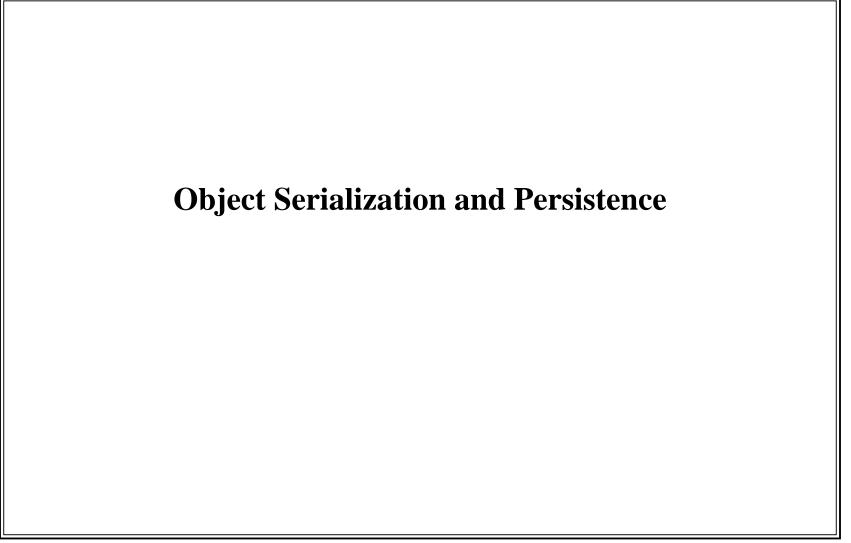
- Provide a file-like object that reads/writes from a string buffer
- Example:

```
import StringIO
f = StringIO.StringIO()
f.write("Hello World\n")
...
s = f.getvalue()  # Get saved string value
```

Notes

- StringIO objects support most of the normal file operations
- cStringIO is implemented in C and is significantly faster.
- StringIO is implemented in Python and can be subclassed.

O'Reilly OSCON 2000, Advanced Python Programming, Slide 43 July 17, 2000, beazley@cs.uchicago.edu



O'Reilly OSCON 2000, Advanced Python Programming, Slide 44 July 17, 2000, beazley@cs.uchicago.edu

Object Serialization

Motivation

- Sometimes you need to save an object to disk and restore it later.
- Or maybe you need to ship it across the network.

Problem

- Manual implementation requires a lot of work.
- Must come up with some kind of encoding scheme.
- Must write code to marshal objects to and from the encoding.

Fortunately...

• Python provides several modules to do all of this for you

O'Reilly OSCON 2000, Advanced Python Programming, Slide 45 July 17, 2000, beazley@cs.uchicago.edu

The pickle and cPickle Module

The pickle and cPickle modules serialize objects to and from files

• To serialize, you 'pickle' an object

```
import pickle
p = pickle.Pickler(file)  # file is an open file object
p.dump(obj)  # Dump object
```

• To unserialize, you 'unpickle' an object

```
p = pickle.Unpickler(file)  # file is an open file
obj = p.load()  # Load object
```

Notes

- Most built-in types can be pickled except for files, sockets, execution frames, etc...
- The data-encoding is Python-specific.
- Any file-like object that provides write(),read(), and readline() methods can be used as a file.
- Recursive objects are correctly handled.
- cPickle is like pickle, but written in C and is substantially faster.
- pickle can be subclassed, cPickle can not.

O'Reilly OSCON 2000, Advanced Python Programming, Slide 46 July 17, 2000, beazley@cs.uchicago.edu

The marshal Module

The marshal module can also be used for serialization

• To serialize

import marshal
marshal.dump(obj,file) # Write obj to file

- e) # Wille 0
- To unserialize

obj = marshal.load(file)

Notes

- marshal is similiar to pickle, but is intended only for simple objects
- Can't handle recursion or class instances.
- On the plus side, it's pretty fast if you just want to save simple objects to a file.
- Data is stored in a binary architecture independent format

O'Reilly OSCON 2000, Advanced Python Programming, Slide 47 July 17, 2000, beazley@cs.uchicago.edu

The shelve Module

The shelve module provides a persistent dictionary

• Idea: works like a dictionary, but data is stored on disk

```
import shelve
d = shelve.open("data")
d['foo'] = 42
x = d['bar']
```

Open a 'shelf' # Save data # Retrieve data

- Shelf operations
 - d[key] = obj obj = d[key] del d[key] d.has_key(key) d.keys() d.close()

Store an object
Retrieve an object
Delete an object
Test for existence of key
Return a list of all keys
Close the shelf

Comments

- Keys must be strings.
- Data can be any object serializable with pickle.

O'Reilly OSCON 2000, Advanced Python Programming, Slide 48 July 17, 2000, beazley@cs.uchicago.edu

DBM-Style Databases

Python provides a number of DBM-style database interfaces

- Key-based databases that store arbitrary strings.
- Similar to shelve, but can't store arbitrary objects (strings only)
- Examples: dbm, gdbm, bsddb

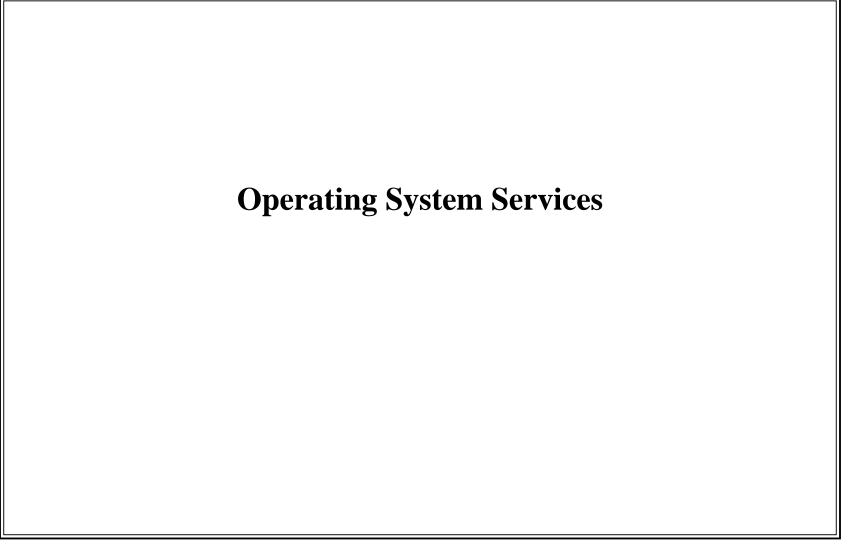
Example:

```
import dbm
d = dbm.open("database","r")
d["foo"] = "bar"  # Store a value
s = d["spam"]  # Retrieve a value
del d["name"]  # Delete a value
d.close()  # Close the database
```

Comments

- The availability of DBM modules depends on optional libraries and may vary.
- Don't use these if you should really be using a relational database (e.g., MySQL).

O'Reilly OSCON 2000, Advanced Python Programming, Slide 49 July 17, 2000, beazley@cs.uchicago.edu



O'Reilly OSCON 2000, Advanced Python Programming, Slide 50 July 17, 2000, beazley@cs.uchicago.edu

Operating System Services

Python provides a wide variety of operating system interfaces

- Basic system calls
- Operating environment
- Processes
- Timers
- Signal handling
- Error reporting
- Users and passwords

Implementation

- A large portion of this functionality is contained in the os module.
- The interface is based on POSIX.
- Not all functions are available on all platforms (especially Windows/Mac).

Let's take a tour...

- I'm not going to cover everything.
- This is mostly a survey of what Python provides.

O'Reilly OSCON 2000, Advanced Python Programming, Slide 51 July 17, 2000, beazley@cs.uchicago.edu

Process Environment

Environment Variables

• os.environ - A dictionary containing current environment variables

```
user = os.environ['USER']
os.environ['PATH'] = "/bin:/usr/bin"
```

Current directory and umask

os.chdir(path)	# Change current working directory
os.getcwd()	# Get current working directory
os.umask(mask)	# Change umask setting. Returns previous umask

User and group identification

os.getegid()	# Get effective group id
os.geteuid()	# Get effective user id
os.getgid()	# Get group id
os.getuid()	# Get user id
os.setgid(gid)	# Set group id
os.setuid(uid)	# Set user id

O'Reilly OSCON 2000, Advanced Python Programming, Slide 52 July 17, 2000, beazley@cs.uchicago.edu

Process Creation and Destruction

fork-exec-wait

```
os.fork()
os.execv(path,args)
os.execve(path, args, env)
os.execvp(path, args)
os.execvpe(path,args, env)
os.wait([pid)]
os.waitpid(pid,options)
os.system(command)
os._exit(n)
```

- # Create a child process. # Execute a process # Execute process, use default path # Wait for child process # Wait for change in state of child # Execute a system command
 - # Exit immediately with status n.

Canonical Example

```
import os
pid = os.fork()  # Create child
if pid == 0:
    # Child process
    os.execvp("ls", ["ls","-l"])
else:
    os.wait()  # Wait for child
```

O'Reilly OSCON 2000, Advanced Python Programming, Slide 53 July 17, 2000, beazley@cs.uchicago.edu

Pipes

os.popen() function

```
f = popen("ls -l", "r")
data = f.read()
f.close()
```

• Opens a pipe to or from a command and returns a file-object.

The popen2 module

• Spawns processes and provides hooks to stdin, stdout, and stderr

popen2(cmd) # Run cmd and return (stdout, stdin)
popen3(cmd) # Run cmd and return (stdout, stdin, stderr)

• Example

O'Reilly OSCON 2000, Advanced Python Programming, Slide 54 July 17, 2000, beazley@cs.uchicago.edu

The commands Module The easy way to capture the output of a subprocess import commands data = commands.getoutput("ls -l") Also includes a quoting function arg = mkarg(str) # Turns str into a argument suitable # for use in the shell (to prevent mischief) Comments

- Really this is just a wrapper over the popen2 module.
- Only available on Unix (sorry).

O'Reilly OSCON 2000, Advanced Python Programming, Slide 55 July 17, 2000, beazley@cs.uchicago.edu

Error Handling

System-related errors are typically translated into the following

- OSError General operating system error
- IOError I/O related system error

Cause of the error is contained in errno attribute of exception

• Can use the errno module for symbolic error names

Example:

O'Reilly OSCON 2000, Advanced Python Programming, Slide 56 July 17, 2000, beazley@cs.uchicago.edu

Signal Handling

Signals

- Usually correspond to external events and arrive asynchronously.
- Example: Expiration of a timer, arrival of input, program fault.

The signal module

• Provides functions for writing Unix-style signal handlers in Python.

<pre>signal.signal(signalnum, handler)</pre>	# Set a signal handler
signal.alarm(time)	# Schedules a SIGALRM signal
signal.pause()	# Go to sleep until signal
signal.getsignal(signalnum)	# Get signal handler

Supported signals (platform specific)

SIGABRT	SIGFPE	SIGKILL	SIGSEGV	SIGTTOU
SIGALRM	SIGHUP	SIGPIPE	SIGSTOP	SIGURG
SIGBUS	SIGILL	SIGPOLL	SIGTERM	SIGUSR1
SIGCHLD	SIGINT	SIGPROF	SIGTRAP	SIGUSR2
SIGCLD	SIGIO	SIGPWR	SIGTSTP	SIGVTALRM
SIGCONT	SIGIOT	SIGQUIT	SIGTTIN	SIGWINCH
SIGXCPU	SIGXFSZ			

O'Reilly OSCON 2000, Advanced Python Programming, Slide 57 July 17, 2000, beazley@cs.uchicago.edu

Signal Handling (Cont)

Example: A Periodic Timer

O'Reilly OSCON 2000, Advanced Python Programming, Slide 58 July 17, 2000, beazley@cs.uchicago.edu

Signal Handling (Cont)

Ignoring signals

signal.signal(signo, signal.SIG_IGN)

Default behavior

signal.signal(signo, signal.SIG_DFL)

Comments

- Signal handlers remain installed until explicitly reset.
- It is not possible to temporarily disable signals.
- Signals are only handled between atomic instructions of the interpreter.
- If a signal occurs during an I/O operation, it may fail with an exception (errno == EINTR).
- Certain signals can't be handled from Python (SIGSEGV for instance).
- Python handles a number of signals on its own (SIGINT, SIGTERM).
- Mixing signals and threads is extremely problematic. Only main thread can deal with signals.
- Signal handling on Windows and Macintosh is of limited functionality.

O'Reilly OSCON 2000, Advanced Python Programming, Slide 59 July 17, 2000, beazley@cs.uchicago.edu

Time

The time module

• A variety of time related functions

Example

```
import time
t = time.time()
# Returns (year,month,day,hour,minute,second,weekday,day,dst)
tp = time.localtime(t)
# Produces a string like 'Mon Jul 12 14:45:23 1999'
print time.localtime(tp)
```

O'Reilly OSCON 2000, Advanced Python Programming, Slide 60 July 17, 2000, beazley@cs.uchicago.edu

Getting User and Group Information

The pwd module

• Provides access to the Unix password database

pwd.getpwuid(uid) # Returns passwd entry for uid pwd.getpwname(login) # Returns passwd entry for login pwd.getpwall() # Get all entries x = pwd.getpwnam('beazley') # x = ('beazley','x',100,1,'David M. Beazley', '/home/beazley', # '/usr/bin/csh')

The grp module

• Provides access to Unix group database

grp.getgrgid(gid)	#	Return group entry for gid
grp.getgrnam(gname)	#	Return group entry for gname
grp.getgrall()	#	Get all entries

O'Reilly OSCON 2000, Advanced Python Programming, Slide 61 July 17, 2000, beazley@cs.uchicago.edu

Other Miscellaneous Services

crypt

- Provides access to the Unix crypt() function.
- Used to encrypt passwords

locale

• Support for the POSIX locale functions.

resource

- Allows a program to control and monitor its system resources
- Can place limits on CPU time, file sizes, etc.

termios

- Low-level terminal I/O handling.
- For all of those vintage TTY fans.

O'Reilly OSCON 2000, Advanced Python Programming, Slide 62 July 17, 2000, beazley@cs.uchicago.edu

Windows and Macintosh

Comment

- Most of Python's OS interfaces are Unix-centric.
- However, much of this functionality is emulated on non-Unix platforms.
- With a number of omissions (especially in process and user management).

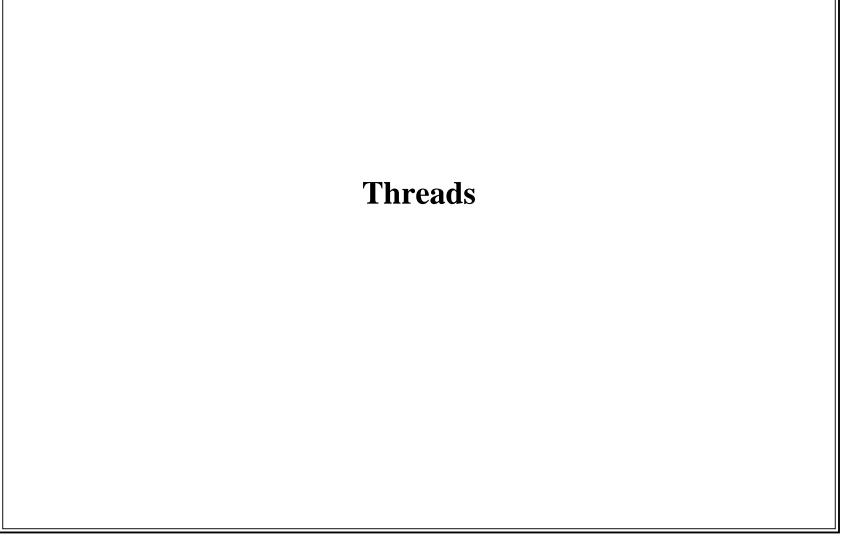
The msvcrt module

- Provides access to a number of functions in the Microsoft Visual C++ runtime.
- Functions to read and write characters.
- Some additional file handling (locking, modes, etc...).
- But not a substitute for PythonWin.

The macfs, macostools, and findertools modules

• Manipulation of files and applications on the Macintosh.

O'Reilly OSCON 2000, Advanced Python Programming, Slide 63 July 17, 2000, beazley@cs.uchicago.edu



O'Reilly OSCON 2000, Advanced Python Programming, Slide 64 July 17, 2000, beazley@cs.uchicago.edu

Thread Basics

Background

- A running program is called a "process"
- Each process has memory, list of open files, stack, program counter, etc...
- Normally, a process executes statements in a single sequence of control-flow.

Process creation with fork(),system(), popen(), etc...

- These commands create an entirely new process.
- Child process runs independently of the parent.
- Has own set of resources.
- There is minimal sharing of information between parent and child.
- Think about using the Unix shell.

Threads

- A thread is kind of like a process (it's a sequence of control-flow).
- Except that it exists entirely inside a process and shares resources.
- A single process may have multiple threads of execution.
- Useful when an application wants to perform many concurrent tasks on shared data.
- Think about a browser (loading pages, animations, etc.)

O'Reilly OSCON 2000, Advanced Python Programming, Slide 65 July 17, 2000, beazley@cs.uchicago.edu

Problems with Threads

Scheduling

- To execute a threaded program, must rapidly switch between threads.
- This can be done by the user process (user-level threads).
- Can be done by the kernel (kernel-level threads).

Resource Sharing

- Since threads share memory and other resources, must be very careful.
- Operation performed in one thread could cause problems in another.

Synchronization

- Threads often need to coordinate actions.
- Can get "race conditions" (outcome dependent on order of thread execution)
- Often need to use locking primitives (mutual exclusion locks, semaphores, etc...)

O'Reilly OSCON 2000, Advanced Python Programming, Slide 66 July 17, 2000, beazley@cs.uchicago.edu

Python Threads

Python supports threads on the following platforms

- Solaris
- Windows
- Systems that support the POSIX threads library (pthreads)

Thread scheduling

- Tightly controlled by a global interpreter lock and scheduler.
- Only a single thread is allowed to be executing in the Python interpreter at once.
- Thread switching only occurs between the execution of individual byte-codes.
- Long-running calculations in C/C++ can block execution of all other threads.
- However, most I/O operations do not block.

Comments

- Python threads are somewhat more restrictive than in C.
- Effectiveness may be limited on multiple CPUs (due to interpreter lock).
- Threads can interact strangely with other Python modules (especially signal handling).
- Not all extension modules are thread-safe.

O'Reilly OSCON 2000, Advanced Python Programming, Slide 67 July 17, 2000, beazley@cs.uchicago.edu

The thread module

The thread module provides low-level access to threads

- Thread creation.
- Simple mutex locks.

Creating a new thread

- thread.start_new_thread(func,[args [,kwargs]])
- Executes a function in a new thread.

```
import thread
import time
def print_time(delay):
    while 1:
        time.sleep(delay)
        print time.ctime(time.time())
# Start the thread
thread.start_new_thread(print_time,(5,))
# Go do something else
statements
...
```

O'Reilly OSCON 2000, Advanced Python Programming, Slide 68 July 17, 2000, beazley@cs.uchicago.edu

The thread module (cont)

Thread termination

- Thread silently exits when the function returns.
- Thread can explicitly exit by calling thread.exit() or sys.exit().
- Uncaught exception causes thread termination (and prints error message).
- However, other threads continue to run even if one had an error.

Simple locks

• allocate_lock(). Creates a lock object, initially unlocked.

```
import thread
lk = thread.allocate_lock()
def foo():
    lk.acquire()  # Acquire the lock
    critical section
    lk.release()  # Release the lock
```

- Only one thread can acquire the lock at once.
- Threads block indefinitely until lock becomes available.
- You might use this if two or more threads were allowed to update a shared data structure.

O'Reilly OSCON 2000, Advanced Python Programming, Slide 69 July 17, 2000, beazley@cs.uchicago.edu

The thread module (cont)

The main thread

- When Python starts, it runs as a single thread of execution.
- This is called the "main thread."
- On its own, it's no big deal.
- However, if you launch other threads it has some special properties.

Termination of the main thread

- If the main thread exits and other threads are active, the behavior is system dependent.
- Usually, this immediately terminates the execution of all other threads without cleanup.
- Cleanup actions of the main thread may be limited as well.

Signal handling

- Signals can only be caught and handled by the main thread of execution.
- Otherwise you will get an error (in the signal module).
- Caveat: The keyboard-interrupt can be caught by any thread (non-deterministically).

O'Reilly OSCON 2000, Advanced Python Programming, Slide 70 July 17, 2000, beazley@cs.uchicago.edu

The threading module

The threading module is a high-level threads module

- Implements threads as classes (similar to Java)
- Provides an assortment of synchronization and locking primitives.
- Built using the low-level thread module.

Creating a new thread (as a class)

• Idea: Inherit from the "Thread" class and provide a few methods

O'Reilly OSCON 2000, Advanced Python Programming, Slide 71 July 17, 2000, beazley@cs.uchicago.edu

The threading module (cont)

The Thread class

- When defining threads as classes all you need to supply is the following:
 - O A constructor that calls threading.Thread.__init__(self)
 - O A run() method that performs the actual work of the thread.
- A few additional methods are also available

```
t.join([timeout])  # Wait for thread t to terminate
t.getName()  # Get the name of the thread
t.setName(name)  # Set the name of the thread
t.isAlive()  # Return 1 if thread is alive.
t.isDaemon()  # Return daemonic flag
t.setDaemon(val)  # Set daemonic flag
```

Daemon threads

- Normally, interpreter exits only when all threads have terminated.
- However, a thread can be flagged as a daemon thread (runs in background).
- Interpreter really only exits when all non-daemonic threads exit.
- Can use this to launch threads that run forever, but which can be safely killed.

O'Reilly OSCON 2000, Advanced Python Programming, Slide 72 July 17, 2000, beazley@cs.uchicago.edu

The threading module (cont)

The threading module provides the following synchronization primitives

- Mutual exclusion locks
- Reentrant locks
- Conditional variables
- Semaphores
- Events

Why would you need these?

- Threads are updating shared data structures
- Threads need to coordinate their actions in some manner (events).
- You need to regain some programming sanity.

O'Reilly OSCON 2000, Advanced Python Programming, Slide 73 July 17, 2000, beazley@cs.uchicago.edu

Lock Objects

The Lock object

• Provides a simple mutual exclusion lock

```
import threading
   data = [ ]
                                  # Some data
   lck = threading.Lock()
                                  # Create a lock
   def put_obj(obj):
        lck.acquire()
        data.append(obj)
        lck.release()
   def get_obj():
        lck.acquire()
        r = data.pop()
        lck.release()
        return r
• Only one thread is allowed to acquire the lock at once
• Most useful for coordinating access to shared data.
```

O'Reilly OSCON 2000, Advanced Python Programming, Slide 74 July 17, 2000, beazley@cs.uchicago.edu

RLock Objects

The RLock object

- A mutual-exclusion lock that allows repeated acquisition by the *same* thread
- Allows nested acquire(), release() operations in the thread that owns the lock.
- Only the outermost release() operation actually releases the lock.

```
import threading
data = [ ]
                            # Some data
lck = threading.Lock()
                          # Create a lock
def put_obj(obj):
    lck.acquire()
    data.append(obj)
    . . .
    put_obj(otherobj)
                            # Some kind of recursion
    . . .
    lck.release()
def get_obj():
    lck.acquire()
    r = data.pop()
    lck.release()
    return r
```

O'Reilly OSCON 2000, Advanced Python Programming, Slide 75 July 17, 2000, beazley@cs.uchicago.edu

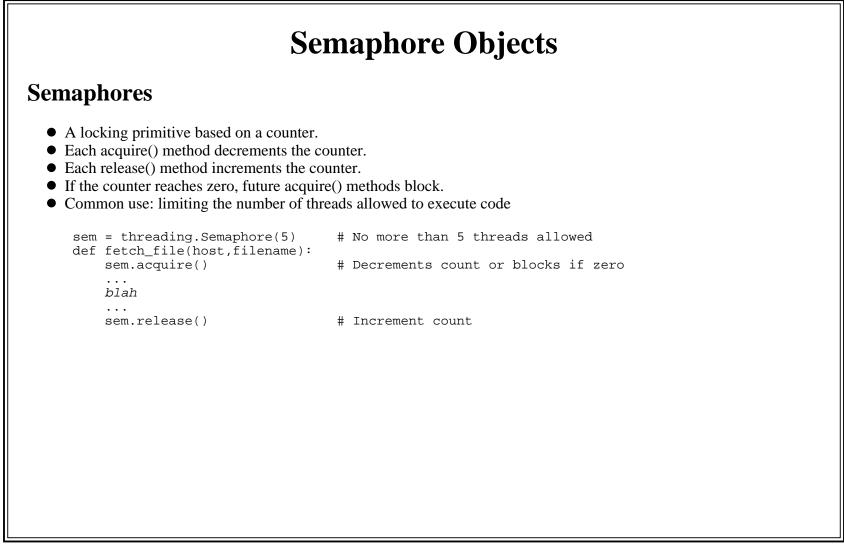
Condition Variables

The Condition object

- Creates a condition variable.
- Synchronization primitive typically used when a thread is interested in an event or state change.
- Classic problem: producer-consumer problem.

```
# Create data queue and a condition variable
data = []
cv = threading.Condition()
# Consumer thread
def consume item():
   cv.acquire()
                            # Acquire the lock
   while not len(data):
         cv.wait()
                            # Wait for data to show up
   r = data.pop()
                            # Release the lock
   cv.release()
   return r
# Producer thread
def produce item(obj):
    cv.acquire()
                           # Acquire the lock
   data.append(obj)
    cv.notify()
                           # Notify a consumer
    cv.release()
                           # Release the lock
```

O'Reilly OSCON 2000, Advanced Python Programming, Slide 76 July 17, 2000, beazley@cs.uchicago.edu



O'Reilly OSCON 2000, Advanced Python Programming, Slide 77 July 17, 2000, beazley@cs.uchicago.edu

Event Objects

Events

- A communication primitive for coordinating threads.
- One thread signals an "event"
- Other threads wait for it to happen.

```
# Create an event object
e = Event()
# Signal the event
def signal_event():
    e.set()
# Wait for event
def wait_for_event():
    e.wait()
# Clear event
def clear_event():
    e.clear()
```

• Similar to a condition variable, but all threads waiting for event are awakened.

O'Reilly OSCON 2000, Advanced Python Programming, Slide 78 July 17, 2000, beazley@cs.uchicago.edu

Locks and Blocking

By default, all locking primitives block until lock is acquired

• In general, this is uninterruptible.

Fortunately, most primitives provide a non-blocking option

```
if not lck.acquire(0):
    # lock couldn't be acquired!
```

• This works for Lock, RLock, and Semaphore objects

Timeouts

• Condition variables and events provide a timeout option

```
cv = Condition()
...
cv.wait(60.0)  # Wait 60 seconds for notification
```

• On timeout, the function simply returns. Up to caller to detect errors.

O'Reilly OSCON 2000, Advanced Python Programming, Slide 79 July 17, 2000, beazley@cs.uchicago.edu

The Queue Module

Provides a multi-producer, multi-consumer FIFO queue object

• Can be used to safely exchange data between multiple threads

```
q = Queue(maxsize)  # Create a queue
q.qsize()  # Return current size
q.empty()  # Test if empty
q.full()  # Test if full
q.put(item)  # Put an item on the queue
q.get()  # Get item from queue
```

Notes:

• The Queue object also supports non-blocking put/get.

```
q.put_nowait(item)
q.get_nowait()
```

- These raise the Queue.Full or Queue.Empty exceptions if an error occurs.
- Return values for qsize(), empty(), and full() are approximate.

O'Reilly OSCON 2000, Advanced Python Programming, Slide 80 July 17, 2000, beazley@cs.uchicago.edu

Final Comments on Threads

Python threads are quite functional

• Can write applications that use dozens (or even hundreds) of threads

But there are performance issues

- Global interpreter lock makes it difficult to fully utilize multiple CPUs.
- You don't get the degree of parallelism you might expect.

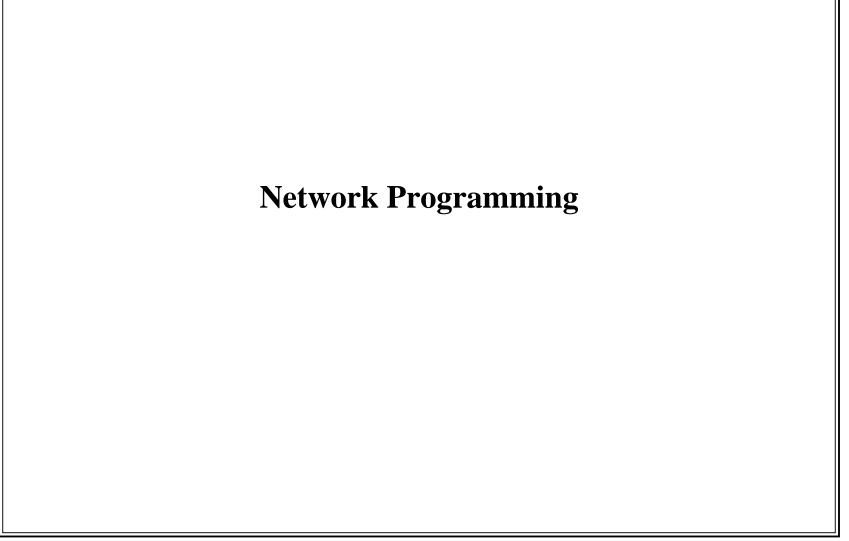
Interaction with C extensions

- Common problem: I wrote a big C extension and it broke threading.
- The culprit: Not releasing global lock before starting a long-running function.

Not all modules are thread-friendly

• Example: gethostbyname() blocks all threads if nameserver down.

O'Reilly OSCON 2000, Advanced Python Programming, Slide 81 July 17, 2000, beazley@cs.uchicago.edu



O'Reilly OSCON 2000, Advanced Python Programming, Slide 82 July 17, 2000, beazley@cs.uchicago.edu

Network Overview

Python provides a wide assortment of network support

- Low-level programming with sockets (if you want to create a protocol).
- Support for existing network protocols (HTTP, FTP, SMTP, etc...)
- Web programming (CGI scripting and HTTP servers)
- Data encoding

I can only cover some of this

- Programming with sockets
- HTTP and Web related modules.
- A few data encoding modules

Recommended Reference

• Unix Network Programming by W. Richard Stevens.

O'Reilly OSCON 2000, Advanced Python Programming, Slide 83 July 17, 2000, beazley@cs.uchicago.edu

Network Basics: TCP/IP

Python's networking modules primarily support TCP/IP

- TCP A reliable connection-oriented protocol (streams).
- UDP An unreliable packet-oriented protocol (datagrams).
- Of these, TCP is the most common (HTTP, FTP, SMTP, etc...).

Both protocols are supported using "sockets"

- A socket is a file-like object.
- Allows data to be sent and received across the network like a file.
- But it also includes functions to accept and establish connections.
- Before two machines can establish a connection, both must create a socket object.

O'Reilly OSCON 2000, Advanced Python Programming, Slide 84 July 17, 2000, beazley@cs.uchicago.edu

Network Basics: Ports

Ports

- In order to receive a connection, a socket must be bound to a port (by the server).
- A port is a number in the range 0-65535 that's managed by the OS.
- Used to identify a particular network service (or listener).
- Ports 0-1023 are reserved by the system and used for common protocols

FTP		Port	20
Telnet		Port	23
SMTP	(Mail)	Port	25
HTTP	(WWW)	Port	80

• Ports above 1024 are reserved for user processes.

Socket programming in a nutshell

- Server creates a socket, binds it to some well-known port number, and starts listening.
- Client creates a socket and tries to connect it to the server (through the above port).
- Server-client exchange some data.
- Close the connection (of course the server continues to listen for more clients).

O'Reilly OSCON 2000, Advanced Python Programming, Slide 85 July 17, 2000, beazley@cs.uchicago.edu

Socket Programming Example

The socket module

- Provides access to low-level network programming functions.
- Example: A server that returns the current time

```
# Time server program
from socket import *
import time
s = socket(AF_INET, SOCK_STREAM)  # Create TCP socket
s.bind(("",8888))  # Bind to port 8888
s.listen(5)  # Start listening
while 1:
    client,addr = s.accept()  # Wait for a connection
    print "Got a connection from ", addr
    client.send(time.ctime(time.time()))  # Send time back
    client.close()
```

Notes:

- Socket first opened by server is not the same one used to exchange data.
- Instead, the accept() function returns a new socket for this ('client' above).
- listen() specifies max number of pending connections.

O'Reilly OSCON 2000, Advanced Python Programming, Slide 86 July 17, 2000, beazley@cs.uchicago.edu

Socket Programming Example (cont)

Client Program

• Connect to time server and get current time

```
# Time client program
from socket import *
s = socket(AF_INET,SOCK_STREAM)  # Create TCP socket
s.connect(("makemepoor.com",8888))  # Connect to server
tm = s.recv(1024)
s.close()
print "The time is", tm
```

```
# Receive up to 1024 bytes
# Close connection
```

Key Points

- Once connection is established, server/client communicate using send() and recv().
- Aside from connection process, it's relatively straightforward.
- Of course, the devil is in the details.
- And are there ever a LOT of details.

O'Reilly OSCON 2000, Advanced Python Programming, Slide 87 July 17, 2000, beazley@cs.uchicago.edu

The socket Module

This is used for all low-level networking

- Creation and manipulation of sockets
- General purpose network functions (hostnames, data conversion, etc...)
- A direct translation of the BSD socket interface.

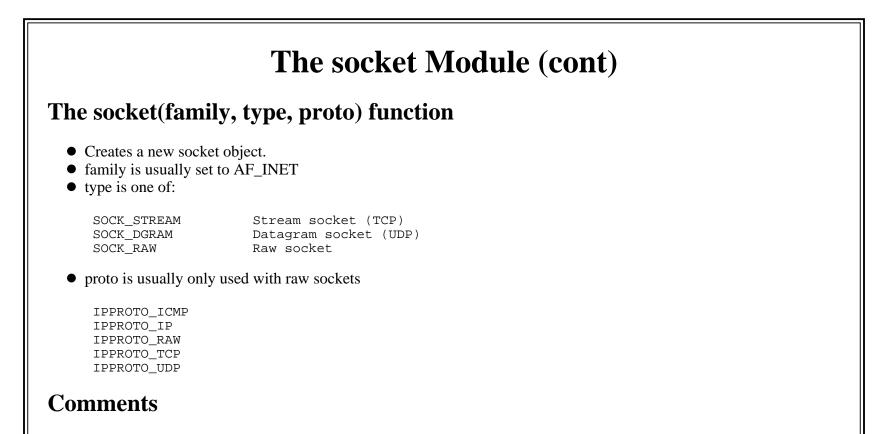
Utility Functions

```
socket.gethostbyname(hostname) # Get IP address for a host
socket.gethostname() # Name of local machine
socket.ntohl(x) # Convert 32-bit integer to host order
socket.htonl(x) # Convert 16-bit integer to host order
socket.htonl(x) # Convert 32-bit integer to network order
socket.htons(x) # Convert 16-bit integer to network order
```

Comments

- Network order for integers is big-endian.
- Host order may be little-endian or big-endian (depends on the machine).

O'Reilly OSCON 2000, Advanced Python Programming, Slide 88 July 17, 2000, beazley@cs.uchicago.edu



- Currently no support for IPv6 (although its on the way).
- Raw sockets only available to processes running as root.

O'Reilly OSCON 2000, Advanced Python Programming, Slide 89 July 17, 2000, beazley@cs.uchicago.edu

The socket Module (cont) socket methods # Accept a new connection s.accept() # Bind to an address and port s.bind(address) s.close() # Close the socket s.connect(address) # Connect to remote socket # Return integer file descriptor s.fileno() s.getpeername() # Get name of remote machine # Get socket address as (ipaddr,port) s.getsockname() s.getsockopt(...) # Get socket options s.listen(backlog) # Start listening for connections s.makefile(mode) # Turn socket into a file object s.recv(bufsize) # Receive data s.recvfrom(bufsize) # Receive data (UDP) s.send(string) # Send data s.sendto(string, address) # Send packet (UDP) s.setblocking(flag) # Set blocking or nonblocking mode s.setsockopt(...) # Set socket options s.shutdown(how) # Shutdown one or both halves of connection

Comments

- There are a huge variety of configuration/connection options.
- You'll definitely want a good reference at your side.

O'Reilly OSCON 2000, Advanced Python Programming, Slide 90 July 17, 2000, beazley@cs.uchicago.edu

The SocketServer Module

Provides a high-level class-based interface to sockets

- Encapsulates each protocol in a class (TCPServer, UDPServer, etc.)
- Provides a series of handler classes that specify additional server behavior.
- To create a network service, need to inherit from both a protocol and handler class.

Example

```
# Create the server
server = SocketServer.TCPServer(("",8888),TimeHandler)
server.serve_forever()
```

Comments

- The module provides a number of specialized server and handler types.
- Ex: ForkingTCPServer, ThreadingTCPServer, StreamRequestHandler, etc.

O'Reilly OSCON 2000, Advanced Python Programming, Slide 91 July 17, 2000, beazley@cs.uchicago.edu

Common Network Protocols

Modules are available for a variety of network protocols

- ftplib FTP protocol
- smtplib SMTP (mail) protocol
- nntplib News
- gopherlib Gopher
- poplib POP3 mail server
- imaplib IMAP4 mail server
- telnetlib Telnet protocol
- httplib HTTP protocol

Comments

- These modules are built using sockets, but operate on a very low-level.
- Require a good understand of the underlying protocol.
- But can be quite powerful if you know exactly what you are doing.

O'Reilly OSCON 2000, Advanced Python Programming, Slide 92 July 17, 2000, beazley@cs.uchicago.edu

The httplib Module

Implements the HTTP 1.0 protocol

• Can use to talk to a web server.

HTTP in two bullets

• Client (e.g., a browser) sends a request to the server

```
GET /index.html HTTP/1.0
Connection: Keep-Alive
Host: www.python.org
User-Agent: Mozilla/4.61 [en] (X11; U; SunOS 5.6 sun4u)
[blank line]
```

• Server responds with something like this:

```
HTTP/1.0 200 OK
Content-type: text/html
Content-length: 72883
Headers: blah
[blank line]
Data
...
```

O'Reilly OSCON 2000, Advanced Python Programming, Slide 93 July 17, 2000, beazley@cs.uchicago.edu

The httplib Module (cont)

Making an HTTP connection

Comments

- Some understanding of HTTP is required.
- Only HTTP/1.0 is currently supported.
- Most of the other protocol modules work in a similar manner.

O'Reilly OSCON 2000, Advanced Python Programming, Slide 94 July 17, 2000, beazley@cs.uchicago.edu

The urllib Module

A high-level interface to HTTP and FTP

• Provides a file-like object that can be used to connect to remote servers

```
import urllib
f = urllib.urlopen("http://www.python.org/index.html")
data = f.read()
f.close()
```

Utility functions

• Examples

```
urllib.quote("beazley@cs")  # Produces "beazley%40cs"
urllib.unquote("%23%21/bin/sh")  # Produces "/bin/sh"
```

O'Reilly OSCON 2000, Advanced Python Programming, Slide 95 July 17, 2000, beazley@cs.uchicago.edu

The urlparse Module

Functions for manipulating URLs

• URL's have the following general format

scheme:/netloc/path;parameters?query#fragment

• urlparse(urlstring) - Parses a URL into components

```
import urlparse
t = urlparse.urlparse("http://www.python.org/index.html")
# Produces ('http','www.python.org','/index.html','','','')
```

• urlunparse(tuple) - Turns tuple of components back into a URL string

• urljoin(base, url) - Combines a base and relative URL

urlparse.urljoin("http://www.python.org/index.html","help.html")
Produces "http://www.python.org/help.html"

O'Reilly OSCON 2000, Advanced Python Programming, Slide 96 July 17, 2000, beazley@cs.uchicago.edu

CGI Scripting

CGI Overview

- Common protocol web servers use to run external programs in response to HTTP requests.
- Typical uses: forms processing, dynamic content generation

How it works

• You write some sort of form in your HTML document

```
<form method="GET" action="cgi-bin/spam.cgi">
Your name: <input type="text" name="name" size=30>
Your email: <input type="text" name="email" size=40>
<input type="submit" value="Submit"></form>
```

• This gets translated into request with parameters

```
GET /cgi-bin/spam.cgi?name=Dave+Beazley&email=beazley%40cs HTTP/1.0
```

- Web-server (e.g., Apache) launches CGI program and passes parameters
- That program writes to stdout to produce the web-page.

O'Reilly OSCON 2000, Advanced Python Programming, Slide 97 July 17, 2000, beazley@cs.uchicago.edu

CGI Scripting

CGI Example

#!/usr/local/bin/python
print "Content-type: text/html\n"
print "<h1>Hello World</h1>

Problem

- To do anything useful, have to receive and decode "query string" from server
- Which is tedious

The cgi module

- Provides a variety of functions for writing CGI programs.
- Reading data.
- Decoding query strings
- Getting header information.

O'Reilly OSCON 2000, Advanced Python Programming, Slide 98 July 17, 2000, beazley@cs.uchicago.edu

cgi Module Example

Example of using CGI module

Comments

- There is much more to this module than presented here.
- Plus a number of security implications.
- However, there are now better ways to do this sort of thing (PHP3, Zope, etc...)

O'Reilly OSCON 2000, Advanced Python Programming, Slide 99 July 17, 2000, beazley@cs.uchicago.edu

Miscellaneous Network Topics

Modules not discussed

- select Access to the select() system call. Useful for polling.
- asyncore A framework for writing highly threaded servers based on asynchronous I/O.
- BaseHTTPServer, SimpleHTTPServer, CGIHTTPServer Framework for building web-servers.

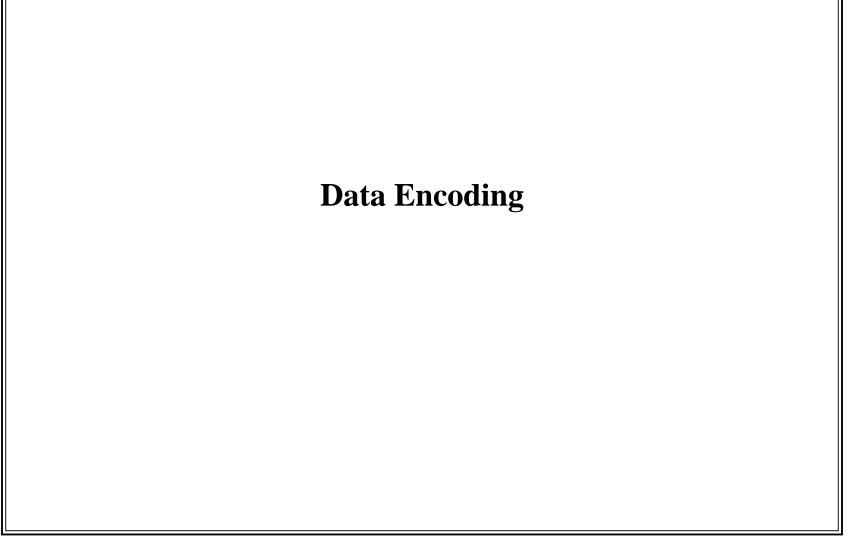
A few related extensions

- Fnorb A CORBA implementation for Python.
- ILU Distributed Objects.

A small plug

- Python is a great language for experimenting with network programming.
- Can experiment interactively at the prompt.
- Programs are relatively simple.
- Compare to low-level network programming in C.

O'Reilly OSCON 2000, Advanced Python Programming, Slide 100 July 17, 2000, beazley@cs.uchicago.edu



O'Reilly OSCON 2000, Advanced Python Programming, Slide 101 July 17, 2000, beazley@cs.uchicago.edu

Data Encoding

Problem

- Data is managed in a variety of formats.
- Especially in Internet applications and network protocols

Examples

- Base64 encoding
- Quoted-printable encoding
- Uuencoding
- MIME
- HTML
- XML
- Binhex
- Binary data structures
- XDR

Fortunately, Python has a variety of data processing modules

O'Reilly OSCON 2000, Advanced Python Programming, Slide 102 July 17, 2000, beazley@cs.uchicago.edu

Base64 Encoding

The base64 module

- Encodes and decodes base64 encoded text
- Commonly used to embed binary data in mail attachments

Encoding

import base64		
<pre>base64.encode(inputfile,outputfile)</pre>	#	Files
es = base64.encodestring(s)	#	Strings

Decoding

import base64	
<pre>base64.decode(inputfile, outputfile)</pre>	# Files
<pre>s = base64.decodestring(es)</pre>	# String

O'Reilly OSCON 2000, Advanced Python Programming, Slide 103 July 17, 2000, beazley@cs.uchicago.edu

Uuencoding

The uu module

- Encodes and decodes uuencoded text
- Same idea as before

Encoding

import uu
uu.encode(inputfile,outputfile)

Decoding

import uu uu.decode(inputfile,outputfile)

> O'Reilly OSCON 2000, Advanced Python Programming, Slide 104 July 17, 2000, beazley@cs.uchicago.edu

Quoted-Printed Encoding

The quopri module

- Encodes and decodes text in "quoted-printable" format
- Commonly used to encode text-documents in mail messages
- Yep, same general idea

Encoding

```
import quopri
quopri.encode(inputfile,outputfile)
```

Decoding

```
import quopri
quopri.decode(inputfile,outputfile)
```

O'Reilly OSCON 2000, Advanced Python Programming, Slide 105 July 17, 2000, beazley@cs.uchicago.edu

Binhex4 Encoding

The binhex module

- Encodes and decodes text in binhex format.
- Commonly used to encode binary files on the Macintosh.

Encoding

```
import binhex
binhex.binhex(inputfile,outputfile)
```

Decoding

import binhex binhex.hexbin(inputfile,outputfile)

Note

• Macintosh resource fork ignored on non-mac systems.

O'Reilly OSCON 2000, Advanced Python Programming, Slide 106 July 17, 2000, beazley@cs.uchicago.edu

RFC822 Headers

The rfc822 module

- Used to parse RFC-822 encoded headers.
- Used in e-mail and HTTP protocol.

```
Return-Path:
Date: Sat, 17 Jul 1999 10:18:21 -500 (CDT)
Reply-To: beazley@cs.uchicago.edu
Context-Type: text/plain; charset=US-ASCII
From: David Beazley
To: guido@cnri.reston.va.us
Subject: IPC8
```

Blah...

General idea:

- Headers are parsed into a special Message object.
- Can query for individual fields

O'Reilly OSCON 2000, Advanced Python Programming, Slide 107 July 17, 2000, beazley@cs.uchicago.edu

RFC822 (cont)

rfc822 Example

```
import rfc822
f = open("mailmessage")
m = rfc822.Message(f)
# Extract some fields
m_from = m["From"]
m_to = m.getaddr("To")
m_subject = m["Subject"]
```

Selected Message operations

```
m[name]
                     # Return data for header name
                     # Add a header
m[name] = value
m.keys()
                     # Return a list of all header names
m.values()
                     # Return list of header values
m.items()
                     # Return list of (header,value) pairs
m.has_key(name)
                     # Test for existence
                                 # Return list of all matching headers
m.getallmatchingheaders(name)
                     # Return (full name, email) for an address field
m.getaddr(name)
m.getaddrlist(name) # Get a list of email addresses
m.getdate(name)
                     # Get a date as a time tuple
```

O'Reilly OSCON 2000, Advanced Python Programming, Slide 108 July 17, 2000, beazley@cs.uchicago.edu

Binary Data Encoding

The struct module

- Allows binary structures to be packed into a string
- Useful if you need to interact with a binary network protocol
- Or if you need to create a binary data structure for a C program.

Packing data with pack(fmt, v1, v2, ...)

- Packs the values v1, v2, and so on according to a format string
- Format codes and corresponding C datatypes

```
Pad byte
                                  ΊΙΊ
                                        unsigned int
   ′x′
   'c'
          char
                                 111
                                        lonq
          signed char 'L'
unsigned char 'f'
short 'd'
   'b'
                                        unsigned long
                                        float
   'B'
                                        double
   'h'
          short
                                  ′d′
                              's'
'D'
   Ή'
          unsigned short
                                        char[]
   ′i′
          int
                                  'P'
                                        void *
• Example
   s = struct.pack("hhii", 34, 73, 162773, 2222)
   s = struct.pack("is", len(t), t)
```

```
O'Reilly OSCON 2000, Advanced Python Programming, Slide 109
July 17, 2000, beazley@cs.uchicago.edu
```

Binary Data Encoding (cont)

Unpacking data with unpack(fmt, string)

- Same idea in reverse.
- Returns a tuple of unpacked values

t = struct.unpack("hhii",s)
a,b,c,d = struct.unpack("hhii",s)

Data alignment and bit ordering

• First character of format string can specify encoding rules

' @ '	Native byte order	Native size and alignment
' = '	Native byte order	Standard size and alignment
′ < ′	Little endian	Standard size and alignment
' > '	Big endian	Standard size and alignment
′ ! <i>′</i>	Network order	Standard size and alignment

- Native alignment uses the size and alignment rules of the C compiler.
- Standard alignment uses no padding and assumes the following sizes

short long double	2 bytes 4 bytes 64 bits	int float	4 bytes 32 bits

O'Reilly OSCON 2000, Advanced Python Programming, Slide 110 July 17, 2000, beazley@cs.uchicago.edu

Other Encoding Modules

xdrlib

- Encodes strings to and from Sun XDR format.
- Commonly used in Remote Procedure Call (RPC)

MIME

- The MimeWriter, multifile, mimetypes, and mimetools modules
- Decoding and encoding of MIME encoded mail messages.
- Basically RFC822 plus some additional encoding rules.

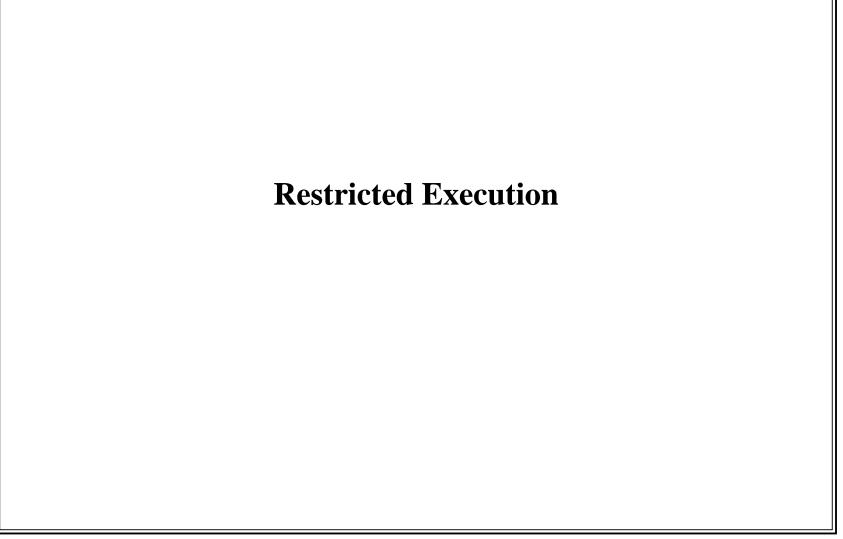
htmllib

• Parsing of HTML documents

sgmllib and xmllib

- Parsing of SGML and XML documents
- Caveat: deprecated. Consult the XML-sig for more up to date work.

O'Reilly OSCON 2000, Advanced Python Programming, Slide 111 July 17, 2000, beazley@cs.uchicago.edu



O'Reilly OSCON 2000, Advanced Python Programming, Slide 112 July 17, 2000, beazley@cs.uchicago.edu

Restricted Execution

Problem

- Sometimes want to run code in a restricted environment
- CGI scripts
- Agents
- Applets

Python solution

- rexec module Restricted code execution
- Bastion Restricted access to objects

O'Reilly OSCON 2000, Advanced Python Programming, Slide 113 July 17, 2000, beazley@cs.uchicago.edu

The rexec Module Provides a restricted environment for code execution • Defines a class RExec that provides a controlled execution environment • Class attributes: RExec.nok_builtin_names # List of prohibited built-in functions RExec.ok builtin modules # List of modules that can be imported RExec.ok path # List of directories searched on import RExec.ok_posix_names # List of accepted functions in os module RExec.ok sys names # List of members in sys module Methods on an instance of RExec r.r eval(code) # Evaluate code in restricted mode r.r_exec(code) # Execute code in restricted mode r.r execfile(filename) # Execute file in restricted more • A few methods which may be redefined r.r import(modulename) # Called whenever code imports r.r_open(filename,mode) # Called whenever code opens a file

O'Reilly OSCON 2000, Advanced Python Programming, Slide 114 July 17, 2000, beazley@cs.uchicago.edu

The rexec Module (cont)

Example

Additional comments regarding restricted mode

- The interpreter runs in restricted mode if the identity of __builtins__ has been changed.
- Restricted programs can't access the <u>______</u> dict<u>___</u> attribute of classes and instances.
- Similar restrictions are placed on other objects to prevent a code from becoming priviledged.

O'Reilly OSCON 2000, Advanced Python Programming, Slide 115 July 17, 2000, beazley@cs.uchicago.edu

The Bastion Module

Problem

• Sometimes a restricted program needs to access an object created in unrestricted mode

Solution

- A Bastion
- Basically just a "wrapper" that's placed around the object.
- Intercepts all attribute access with a filter function and either allows or prohibits access.

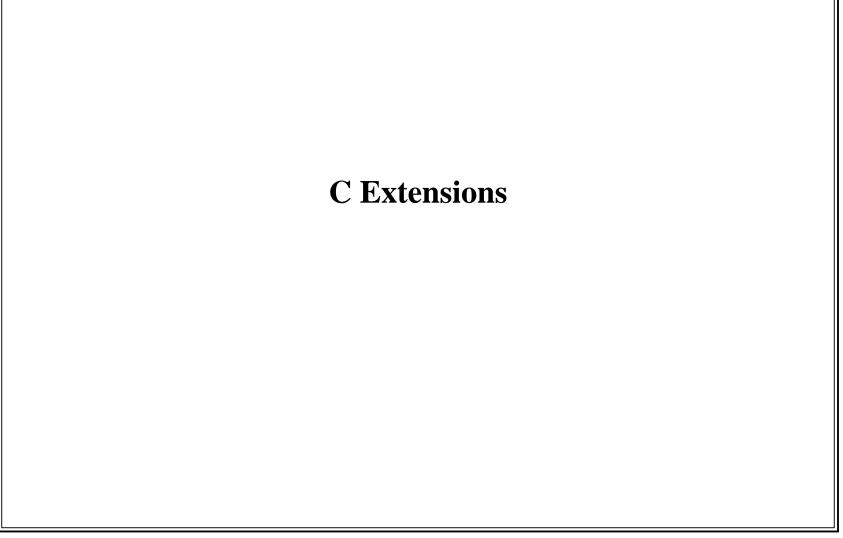
Example

```
import Bastion, StringIO
s = StringIO("")  # Create a file like object
sbast = Bastion.Bastion(s,lambda x: x in ['read','readline'])
sbast.readline()  # Okay
sbast.write("Blah")  # Fails. Attribute error.
```

Note

• Can't place Bastions around built-in types like files and sockets

O'Reilly OSCON 2000, Advanced Python Programming, Slide 116 July 17, 2000, beazley@cs.uchicago.edu



O'Reilly OSCON 2000, Advanced Python Programming, Slide 117 July 17, 2000, beazley@cs.uchicago.edu

The Final Frontier

Python has a lot of stuff, but sometimes you need more

- Access to special purpose libraries and applications
- You have a favorite system call.
- You need serious performance

Extension Building

- Python interpreter can be extended with functions written C
- This is how many of the built-in modules work.

General Idea

- You write a C extension (using special Python API)
- Compile the extension into dynamic link library (DLL)
- Dynamically load the extension using 'import'

O'Reilly OSCON 2000, Advanced Python Programming, Slide 118 July 17, 2000, beazley@cs.uchicago.edu

Example

Suppose you wanted to add the following C function

```
/* Compute the greatest common divisor */
int gcd(int x, int y) {
    int g;
    g = y;
    while (x > 0) {
        g = x;
        y = y % x;
        y = g;
    }
    return g;
}
```

O'Reilly OSCON 2000, Advanced Python Programming, Slide 119 July 17, 2000, beazley@cs.uchicago.edu

First step: write Python "wrapper"

#include "Python.h"

```
extern int gcd(int, int);
/* Wrapper for gcd */
static PyObject *
py_gcd(PyObject *self, PyObject *args) {
    int x,y,g;
    /* Get arguments */
    if (!PyArg_ParseTuple(args,"ii",&x,&y)) {
        return NULL;
    }
    /* Call the C function */
    g = gcd(x,y);
    /* Return result */
    return Py_BuildValue("i",g);
}
```

O'Reilly OSCON 2000, Advanced Python Programming, Slide 120 July 17, 2000, beazley@cs.uchicago.edu

Step two: package into a module

```
/* Module 'spam'
#include "Python.h"
extern int gcd(int, int);
/* Wrapper for qcd */
static PyObject *
py_gcd(PyObject *self, PyObject *args) {
    ... blah ...
/* Method table */
static PyMethodDef spammethods[] = {
   {"gcd", py_gcd, METH_VARARGS},
   { NULL, NULL}
};
/* Module initialization */
void initspam() {
   Py_InitModule("spam", spammethods);
}
```

O'Reilly OSCON 2000, Advanced Python Programming, Slide 121 July 17, 2000, beazley@cs.uchicago.edu

Step three: Compile into a module

• Create a file called "Setup" like this

```
*shared*
spam gcd.c spammodule.c
```

• Copy the file Makefile.pre.in from the Python directory.

% cp /usr/local/lib/python1.5/config/Makefile.pre.in .

• Type the following

```
% make -f Makefile.pre.in boot
% make
```

• This will (hopefully) create a shared object file with the module

O'Reilly OSCON 2000, Advanced Python Programming, Slide 122 July 17, 2000, beazley@cs.uchicago.edu

Step four: Use your module

```
linux % python
Python 1.5.2 (#1, Jul 11, 1999 13:56:44) [C] on linux
Copyright 1991-1995 Stichting Mathematisch Centrum, Amsterdam
>>> import spam
>>> spam.gcd(63,56)
7
>>> spam.gcd(71,89)
1
>>>
```

It's almost too easy...

O'Reilly OSCON 2000, Advanced Python Programming, Slide 123 July 17, 2000, beazley@cs.uchicago.edu

Extension Building

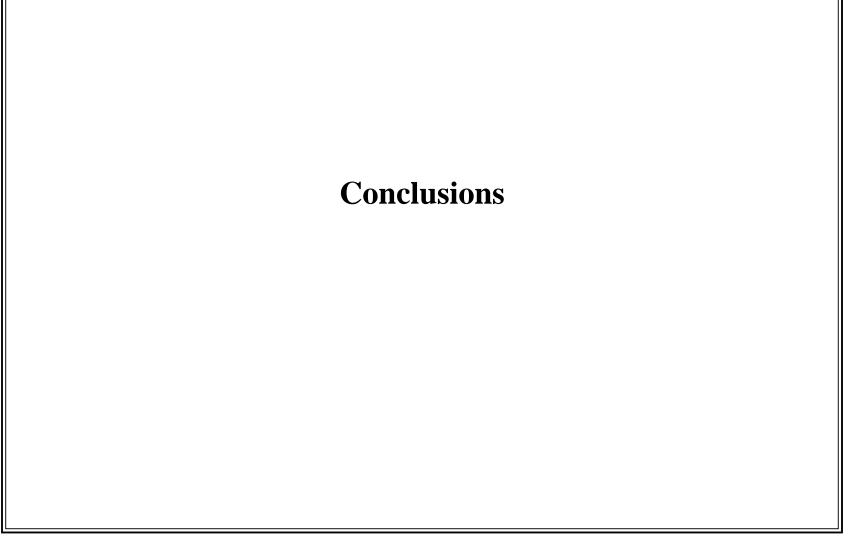
Comments

- Extension building is a complex topic.
- Differences between platforms extremely problematic.
- Large C libraries can be a challenge.
- Complex C++ libraries can be an even greater challenge.
- I have only given a small taste (it's an entirely different tutorial)

Resources

- Extension building API documentation (www.python.org)
- The CXX extension (cxx.sourceforge.net)
- SWIG (swig.sourceforge.net)

O'Reilly OSCON 2000, Advanced Python Programming, Slide 124 July 17, 2000, beazley@cs.uchicago.edu



O'Reilly OSCON 2000, Advanced Python Programming, Slide 125 July 17, 2000, beazley@cs.uchicago.edu

Final Comments

This has been a whirlwind tour

- Everything covered is part of the standard Python distribution.
- However, there are well over 150 standard modules in the standard library.
- And we only looked at a small subset.

Experiment!

- Python is a great language for experimentation.
- Fire up the interpreter and start typing commands.
- This is a great way to learn about the various modules

For more information:

- Python Essential Reference (shameless plug)
- Online documentation (www.python.org)

Acknowledgments

- Guido van Rossum
- David Ascher
- Paul Dubois

O'Reilly OSCON 2000, Advanced Python Programming, Slide 126 July 17, 2000, beazley@cs.uchicago.edu